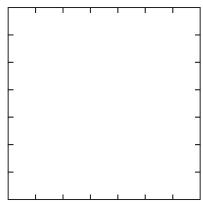
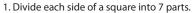


BASIC WEAVING








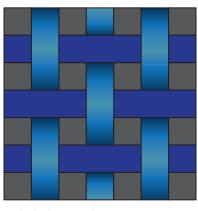
4. Combine squares into visible vertical units as shown (three squares, skip one, three squares, etc.)



5. Combine squares into visible horizontal units as shown - same ratio - three squares to one.




3. Fill in the background areas as shown (every other square in every other row).




6. Shade the vertical stripes:






7. Shade the horizontal stripes:





8. Add background shadows on both sides of the vertical stripes.



9. Add background shadows on both sides of the horizontal stripes.

2. Connect the marks.